

The Informed Worker



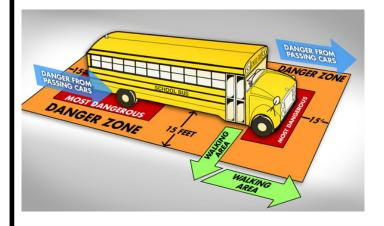
Volume 16, Issue 09

Sept 2016

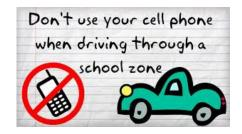
www.kasstaffing.com

Driving Tips to Keep Kids Safe

- in school zones and playground zones.
- red lights and the extended stop arm. In most cases, traffic in both directions must stop for school buses. Do not continue on until the flashing lights stop.
- 3. Obey crossing guards.
- 4. Never overtake other vehicles within a school zone or within a half block of any crosswalk.



- 1. Reduce your speed. Be more careful in residential 5. Avoid U-turns and three-point turns in school areas where children are present. Respect speed limits zones. Children can have a difficult time predicting these types of vehicle manoeuvers.
- 2. Stop for school buses displaying the flashing 6. Give cyclists a wide berth (a minimum clearance of one metre is the rule in some jurisdictions).
 - 7. Shoulder check before opening your vehicle door.
 - 8. Leave extra time to reach your destination.
 - **9.** If you observe reckless driving or suspect a driver is impaired, pull over as soon as it is safe to do so, and report the incident to police by calling 911.



10. Choose public transit and active modes of transportation, if and whenever possible. One less car on the road makes the road that much safer for everyone.

If you must drive your children to school

- **11.** Let kids off away from traffic. Usually, that is the **passenger side of the vehicle**.
- **12. Walk a block**. To help avoid vehicle congestion in the immediate vicinity of the school, consider parking a short distance away, and walk your kids the rest of the way.

Road safety is everyone's responsibility. Let's all do our part to keep kids safe this back-to-school season

Tips for parents/caregivers and kids:

• Teach your kids to find a safe place to cross the road — such as patrolled, marked or light-controlled crosswalks. Make sure that kids understand that they are sometimes impossible for a driver to see. Teach them to always look both ways and make eye contact with drivers before they cross the street.

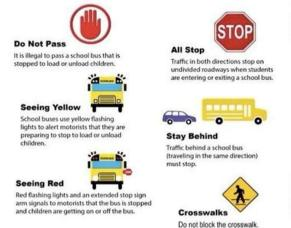
- Make it a rule for kids to stay off their cell phones or electronic devices while crossing the street – make sure they focus on the road and surrounding environment.
- Plan a safe route walk on the sidewalk and consider having your child walk with a friend or parent or join a walking school bus.
- Teach your kids to look out for parked cars as cars may pull out or start moving when they don't expect it.
- Make sure your kids wear bright or reflective clothing so they can be seen in the dark or in poor weather.

If your kid rides their bike to school – make sure they always wear a helmet and clothing with reflective strips. Equip their bike with lights, reflectors and a bell. All riders should be properly trained to ride a bicycle and understand and obey the rules of the road

Back to School.

MOTORIST TIPS FOR CHILDRENS SAFETY

What Can I Do?







tial areas, playgrounds and parks





Belleville 613-969-1010	Mississauga 905-677-3307
Concord 905-669-4159	Ottawa 613-225-3330
Cambridge 519-622-7788	Pickering 905-839-8998
Hamilton 905-545-4656	Woodstock 519-788-2683